

### ALTERATIONS TO BUILDING A AT UNIVERSITY ELEMENTARY SCHOOL AT LA FIESTA

### Addendum 02

January 24TH, 2024

DSA File Number: 49-17

DSA Application Number: 01-120920

PTN: 73882-47

#### Owner:

Cotati-Rohnert Park Unified School District 7165 Burton Avenue Rohnert Park, CA 94928

#### **Architect:**

Quattrocchi Kwok Architects 636 Fifth Street Santa Rosa, California 95404 P:707.576.0829 F: 707.576.0295

Architect's Project No.: 2173.00

#### **To: Prospective Bidders**

The following changes, modifications and additions to Project Manual and Drawings described below are made a part thereof and are subject to all of the requirements thereof as if originally specified. The Bidder must acknowledge receipt of the Addendum in the space provided on the Bid Form; failure to do so may subject the Bidder to disqualification.

#### Table of Contents - Addendum 02

This Addendum consists of 4 pages and the attachments as listed below dated January 24, 2024.

Deleted Text is shown in strikeout type.

Added Text is shown in <u>Underlined</u> bold italicized type.

#### **ATTACHMENTS:**

#### **Project Manual**

None

ADD Drawings (8.5 inch by 11 inch & 11 inch by 17 inch):

None

Drawings: (24 inch by 36 inch)

ADD02 M-A4.1 - PIPING AND WIRING DIAGRAM ADD02 M-A5.3 - MECHANICAL CONTROLS

**Project Record** 

None

**End of Table of Contents** 

Project No.: 2173.00

Addendum 02

#### A. CHANGES TO PREVIOUS ADDENDA

None

#### B. CHANGES TO THE BIDDING AND CONTRACT REQUIREMENTS

None

#### C. CHANGES/ ADDITIONS TO THE SPECIFICATIONS

None

#### D. CHANGES/ ADDITIONS TO THE DRAWINGS

#### Item No. 2. 01

The following drawings dated January 24th, 2024 denoted **Addendum 02** supersede and replace previous drawings with the same titles:

ADD02 M-A4.1 - PIPING AND WIRING DIAGRAM

#### Item No. 2. 02

The following drawing dated January 24th, 2024 denoted **Addendum 02** is added to the drawings ADD02 M-A5.3 – MECHANICAL CONTROLS Revise Table of Contents accordingly.

#### E. BIDDERS QUESTIONS

#### Item No. 2. 03

Q: Would Carrier VRF be acceptable replacement equipment in place of Samsung? (Submittal Attached)

**A:** Use specified Samsung basis of design system.

#### Item No. 2. 04

- Q: Will all soft copper rolled refrigerant lines be acceptable interior of the building?
- **A:** Provide rigid copper refrigeration as specified.

#### Item No. 2. 05

Q: Will the outdoor refrigerant line need to be insulated and wrapped in PVC jacketing or Aluminum jacketing?

A: Outdoor refrigeration lines shall be covered in aluminum jacketing.

Project No.: 2173.00

Addendum 02

#### Item No. 2. 06

- Q: Contractor will need to be CERTIFIED to install the VRF Equipment manufacture system selected for the job please confirm
- **A:** Contractor will need to provide certification by VRF manufacture.

#### Item No. 2. 07

Q: Will the entire roof also need to be -roofed and new gutter for the entire building or just patch work.

**A:** Infill/Patch per the drawings

#### Item No. 2. 08

Q: Clarification needed on Note 6 and 10 on the Fan Coil Unit Indoor Schedule. Which specific part is owner-provided and what is to be provided by contractor.

**A:** Disregard "Owner provided, contractor installed.

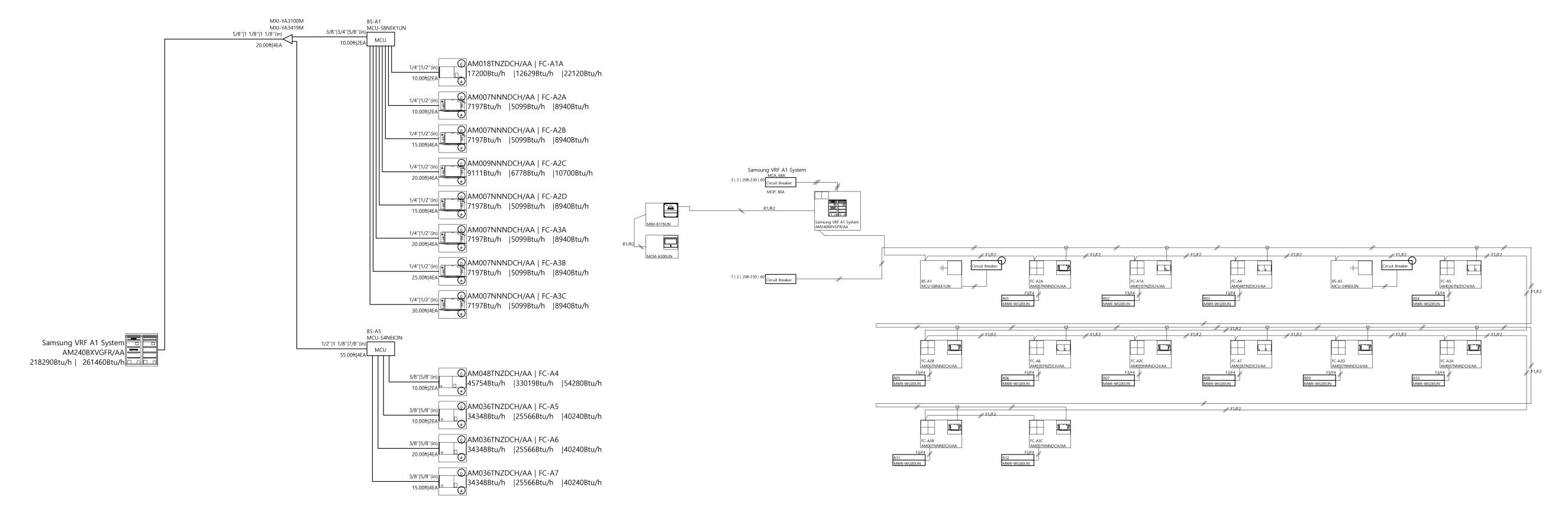
#### Item No. 2. 09

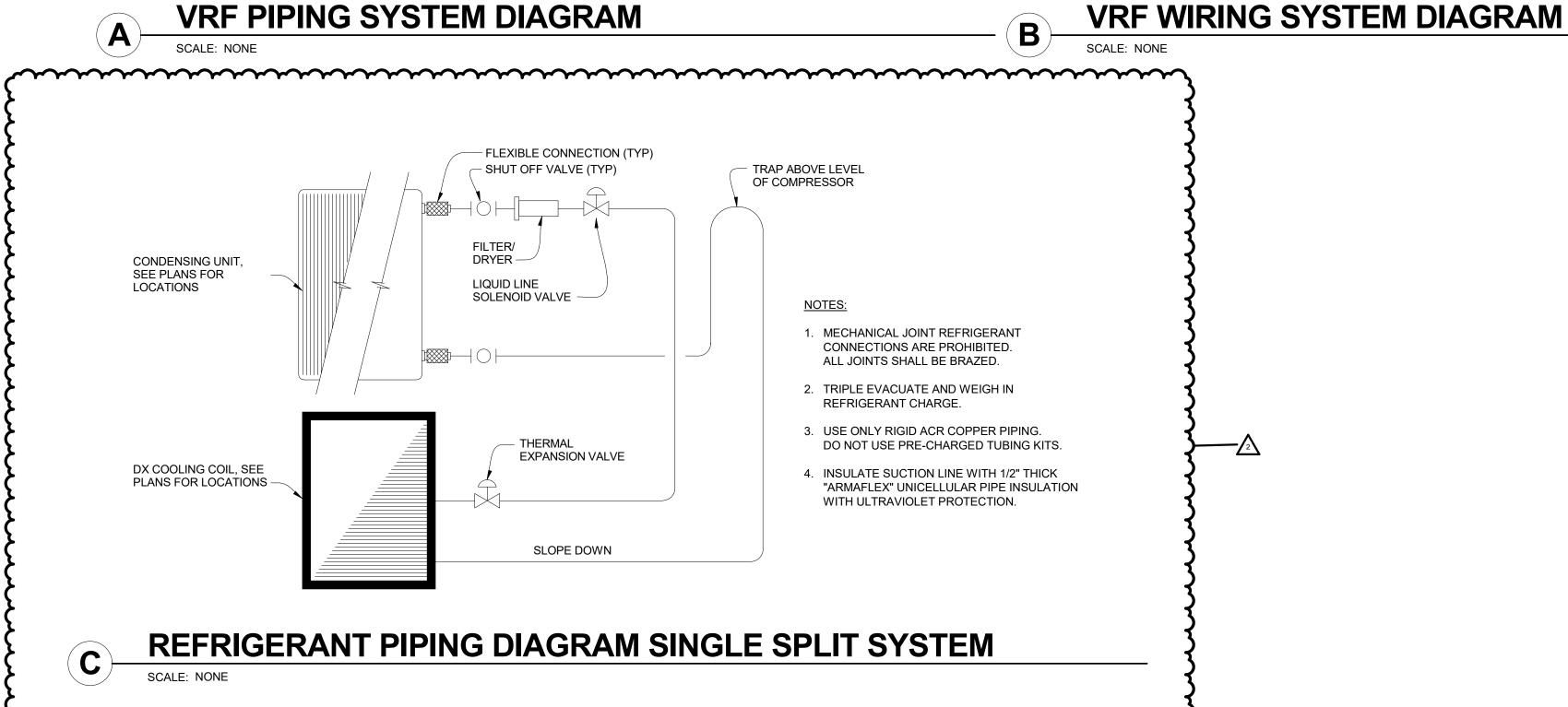
Q: Mounting details for the Supply Fans not outlined on Mechanical Detail Sheets M-A3.1 or M-A3.2. Please advise.

**A:** Install per Manufacturer's instruction.

#### **END OF ADDENDUM**

Project No.: 2173.00 **Addendum 01** 







ARCHITECTS


Main:
636 Fifth Street, Santa Rosa, CA 95404

East Bay: 55 Harrison Street, Suite 525, Oakland, CA 94607 (707) 576-0829

\* CL

Costa Engineers inc.

851 Napa Valley Corporate Way, Suite D,
Napa, CA 94558 ph: 707-252-9177



## UNIVERSITY ELEMENTARY AT LA FIESTA HVAC REPLACEMENT

8511 LIMAN WAY ROHNERT PARK, CA 94928

COTATI-ROHNERT PARK UNIFIED SCHOOL DISTRICT

REVISIONS			
2 1/24	4/24	ADDENDUM 2	
DSA APP NO 01-120920			
ARCH PROJECT NO:		2173.00	
DRAWN BY:		BM/MC	
DRAWING SCALE:			
PTN: 73882-47		FILE NO: 49-17	
CD			

SHEET TITLE

PIPING AND WIRING DIAGRAMS

JULY 19, 2023


ADDENDUM 02

M-A4.1

NOTE:
INSTALLER MUST REQUEST UPDATED PIPING DIAGRAM PER SITE CONDITIONS AND PROVIDE
THEIR FIELD DETERMINED LINE LENGTHS FOR EACH PIPE SEGMENT. NUMBER OF ELBOWS
FOR EACH PIPE SEGMENT, AND ELEVATION DIFFERENTIALS.

SINGLE ZONE SPLIT SYSTEM WIRELESS DIAGRAM
SCALE: NONE

FC/HP-1 & 2



Main:
636 Fifth Street, Santa Rosa, CA 95404
East Bay:
55 Harrison Street, Suite 525,
Oakland, CA 94607
(707) 576-0829



# UNIVERSITY ELEMENTARY AT LA FIESTA HVAC REPLACEMENT

8511 LIMAN WAY ROHNERT PARK, CA 94928

COTATI-ROHNERT PARK UNIFIED SCHOOL DISTRICT

REVISIO	DNS	
2	1/24/24	ADDENDUM 2
DSA APP NO 01-120920		
ARCH PRO	JECT NO:	2173.00
ARCH PRO		2173.00 Autho
	<b>/</b> :	
DRAWN BY	SCALE:	
DRAWN BY	SCALE:	Autho
DRAWN BY DRAWING PTN: 73883	C	Autho

MECHANICAL CONTROLS

